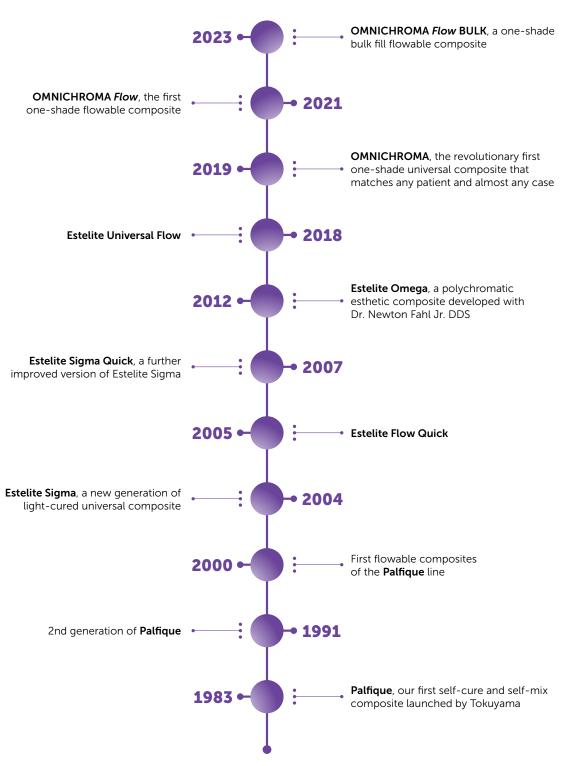


omnichroma

ONE-SHADE UNIVERSAL COMPOSITES





TIMELINE OF TOKUYAMA'S COMPOSITE HISTORY







EVERY SHADE. ONE CHOICE.

With its award-winning technology and dependable results, OMNICHROMA products are a one-shade composite system that you can rely on.























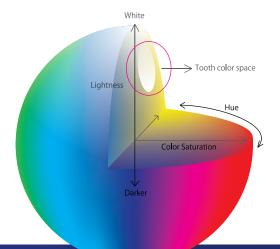
THE SCIENCE OF TOOTH COLOR

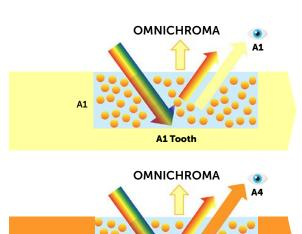
All smiles have something in common, and that is the colors that make up human teeth shades. From A1 to D4, all shades of teeth express a narrow range of red-to-yellow color.

To match every smile, most composite brands require multiple shades. That's because most composites today depend on the color of red and yellow dyes added to the resin material to emulate tooth shades. This means that dentists must keep a large inventory of different composites to accommodate a variety of patients.

STRUCTURAL COLOR







THE OMNICHROMA DIFFERENCE

OMNICHROMA's supra-nano fillers generate red-to-yellow structural color as ambient light passes through the composite, without the need of added pigments and dyes.

The red-to-yellow color combines with the reflected color of the patient's surrounding dentition, creating the perfect match from A1 to D4 and beyond.

Structural color occurs when different wavelengths of light are amplified or weakened by the structure of a material itself, expressing colors other than what the material may actually be. From morpho butterflies to peacocks, some of the rarest and most beautiful colors in nature are the result of structural color.

SMART CHROMATIC TECHNOLOGY

A4 Tooth

Through the utilization of Tokuyama's spherical fillers and **Smart Chromatic Technology**, **OMNICHROMA** is the first use of structural color in composite dentistry.

OMNICHROMA's structural color mechanism is made possible by the precise shape and size of the filler within the composite. The 260nm identical spherical fillers of **OMNICHROMA** are the perfect size and shape to produce the effects of structural color to match the surrounding tooth color.





omnichroma

OUR MOST VIBRANT BREAKTHROUGH YET

ONE SHADE. THREE VISCOSITIES. MORE OPTIONS.

FEATURES & BENEFITS

- Unprecedented shade-matching ability & aesthetics
- Exceptional handling, polishability, & strength
- Shade matches both before & after bleaching
- Reduction of inventory & of expired composites
- Reduced chair time & time spent for shadematching procedures

INDICATIONS

- Universal use for every class
- Direct anterior & posterior restorations
- Direct bonded composite veneer
- Diastema closure
- Repair of porcelain/composite

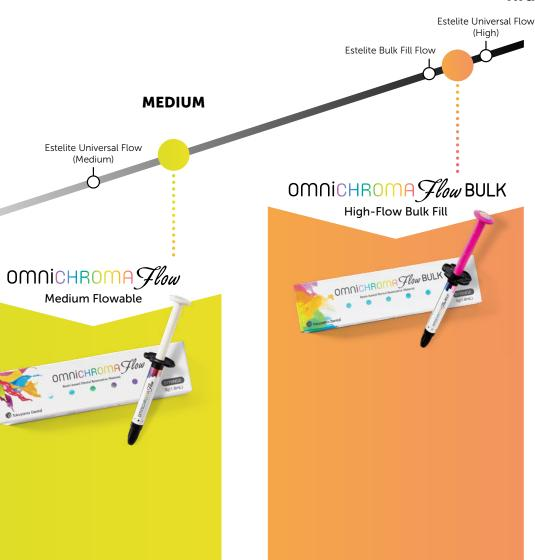
LOW Estelite Universal Flow (Super Low)



TO NOTE:

- OMNICHROMA Products appear opaque-white during placement and shade-match after curing.
- OMNICHROMA Products follow a standard universal procedure - your etching, bonding, curing, and polishing procedures can remain the same!

HIGH



omnichroma

ONE-SHADE UNIVERSAL COMPOSITE

OMNICHROMA is the world's first universal composite that esthetically matches every shade of tooth, from A1 to D4, with a single shade.

- √ Eliminate shade-taking procedure
- √ Reduce composite inventory
- ✓ Save time & money
- ✓ Dependable physical-mechanical properties: high strength, polishability, & long-lasting clinical results

Strong, durable and versatile, **OMNICHROMA** is an exceptional composite material for every-day use.





Class IV - Before

Class IV - After

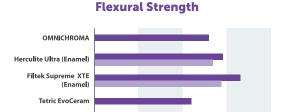
Case images courtesy of Dr. Kevin Brown, Bellevue, WA



omnichroma provides the ability to sculpt and create beautiful anatomy and seamless restorations.

Recommended Uses:

- Class III
- Class IV
- Diastema
- Veneers



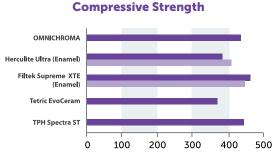
100

Dentin or Body Shade (MPa) Enamel Shade (MPa)

150

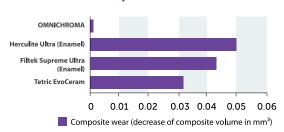
200

TPH Spectra ST

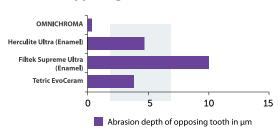


Dentin or Body Shade (MPa) Enamel Shade (MPa)

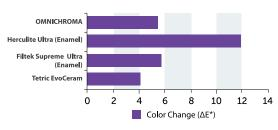
Composite Wear



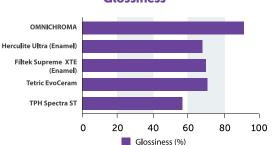
Enamel Wear / Opposing Tooth Abrasion



Stain Resistance



Glossiness



*Data on file

OMNICHROMA Flow

ONE-SHADE FLOWABLE COMPOSITE

OMNICHROMA *Flow* is the world's first one-shade flowable universal composite able to esthetically match every color of tooth from A1 to D4.

- ✓ High strength and wear resistance, ideal for posterior restorations
- √ High polishability, stain resistance, and seamless shade-matching perfect for the anterior
- ✓ Low polymerization shrinkage compared to traditional flowables



Class V - Before



Class V - After

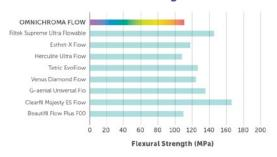
Case images courtesy of Dr. Mike Malone, Lafayette, LA



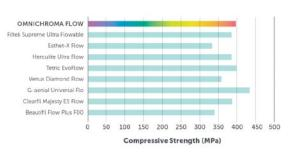
OMNICHROMA Flow offers the same benefits as **OMNICHROMA**, but in a more flowable consistency (medium viscosity).

- Convenient for use in Class Vs and IIs where preps are 2mm
- Can be used as a base or liner
- Help repair porcelain or composite

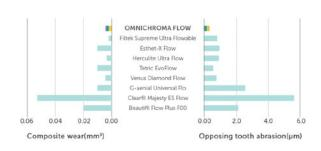
Flexural Strength



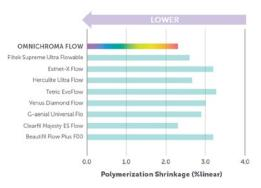
Compressive Strength



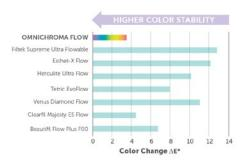
Wear & Abrasion



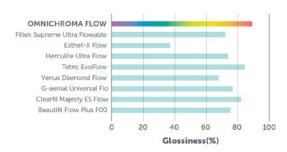
Shrinkage



Stain Resistance



Glossiness



OMNICHROMA Flow BULK

ONE-SHADE BULK FILL COMPOSITE

OMNICHROMA Flow BULK is a one-shade bulk fill composite, capable of shadematching any tooth color from A1 to D4. It is a low viscosity, light-cured material, which can be placed in 3.5mm increments.

OMNICHROMA Flow BULK is suitable for anterior and posterior restorations

- ✓ Low polymerization shrinkage
- √ High compressive strength
- ✓ Excellent cavity adaptation
- √ High polishability





Class I - Before

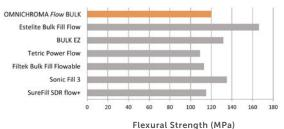
Class I - After

OMNICHROMA Flow BULK

OMNICHROMA Flow BULK offers a low viscosity option, allowing for

- of voids and lack of visibility in
- Can be used to block out

Flexural Strength



Compressive Strength



Shrinkage

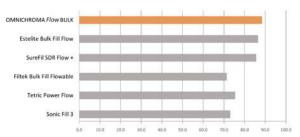
OMNICHROMA Flow BULK

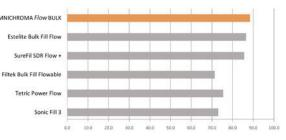
SDR flow+ Bulk Fill flowable

Filtek Bulk Fill Flowable

Compressive Strength (MPa)

Cavity Adaptation

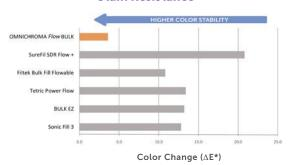




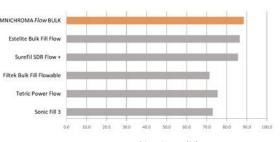
Cavity Adaptation (%)

Polymerization Shrinkage (% linear)

Stain Resistance



Glossiness



Glossiness (%)

OMNICHROMA BLOCKER



OMNICHROMA BLOCKER & OMNICHROMA

BLOCKER *Flow* are supplemental products that can be used interchangeably as opaquing material to mask discoloration, stains, or build a lingual shelf in cases where not enough tooth structure is present, ensuring optimal shade matching where needed.

ANTERIOR

Case images courtesy of Dr. Kevin Brown, Bellevue, WA







Prepped

OMNICHROMA BLOCKER applied as the lingual wall

OMNICHROMA applied on the facial

Final Restoration

POSTERIOR

Case images courtesy of Dr. James Chae, Diamond Bar, CA



Prior to restoration





BLOCKER





Amalgam removed Staining from amalgam covered by **OMNICHROMA**

Application of OMNICHROMA

Final Restoration

OMNICHROMA



10116 | OMNICHROMA Syringe (4g)

10126 | OMNICHROMA PLTs (20 X 0.2g tips)



10117 | OMNICHROMA BLOCKER Syringe (4g)

10127 | OMNICHROMA BLOCKER PLTs (20 X 0.2g tips)

OMNICHROMA Flow







10222 | OMNICHROMA BLOCKER Flow Syringe (3g)

OMNICHROMA Flow BULK



10221 | OMNICHROMA Flow BULK Syringe (3g)

OMNICHROMA ONE-SHADE

OMNICHROMA Syringe	4g	10116	
OMNICHROMA PLT	20x0.2g	10126	
OMNICHROMA Flow	3g	10220	
OMNICHROMA Flow BULK	3g	10221	

OMNICHROMA BLOCKER

•	OMNICHROMA BLOCKER Syringe	4g	10117	
	OMNICHROMA BLOCKER PLT	20x0.2g	10127	
	OMNICHROMA BLOCKER Flow	3g	10222	



Innovating Tomorrow's Dentistry, Today.™

+1 (877) 378-3548 Tokuyama-us.com